# Nero<sup>®</sup> Collection

We take the worry out of protecting what's valuable to you. Lockwood: *no worries*<sup>®</sup>





www.lockweb.com.au

# NERO

## Master the Mood with Lockwood

-000 000-

TheLockwoodNeroCollectionprovidesasensuous quality that complements contemporary décor; adding a defining design element to any space.







**143** Entrance Handle

page 4

**Velocity® Large Rose** Element Lever

page 6



Velocity<sup>®</sup> Small Rose Leversets

page 9



Velocity<sup>®</sup> Small Rose Escutcheons

page 13



Cavity Sliding Door Lock

page 15



**FP2** Flush Pull

page 17



724 Series Slide Arm Door Closer

page 19



Nexion<sup>®</sup> Mechanical Entrance Lockset

page 21



Paradigm<sup>®</sup> 005 Double Cylinder Deadbolt

page 25



3

## 143 Entrance Handle



The Lockwood 143 Entrance Handle is constructed using the finest materials to incorporate the maximum standards in style, durability, finish and design.

#### **Style and Variety**

Combining fit for purpose with the epitome of style, the Lockwood 143 Entrance Handle offers a high quality solution to the requirements of both residential and commercial markets.

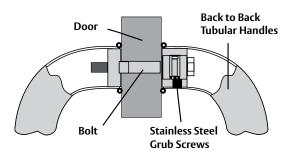
#### Packaging For Various Doors

Comes supplied with spigots to suit 10 – 12mm thick glass doors as well as aluminium and timber doors up to 50mm thick.

#### Application

Suitable for use on timber or aluminium frame as well as glass doors; making them the ideal choice for commercial, industrial and residential applications.

#### Multi Fix - timber, aluminium or glass doors



#### **Product Details**

Materials

Stainless Steel Construction: Constructed of 304 grade stainless steel, suitable for use in external environments

#### Standards and Compliance

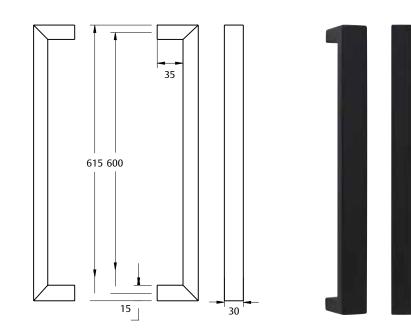


Disabled Access - AS1428.1




## 143 Entrance Handle

143 Entrance Handle		
Part Number 143X600MBK		
Fixing		
Timber	2 x 62mm M6 Bolts - 8.5mm hole	
Glass	2 x 32mm M6 Bolts - 13mm hole	
E.	Disabled Accessible AS1428.1	





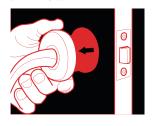


The Velocity Series is a stylish range of door furniture suitable for use in residential dwellings.

Designed to suit common door preparations in the Australian market, Velocity is ideal for both new and retrofit applications.

#### Retrofitable

Fits majority of doors with 54mm hole.



**1** Align

6





#### Features and Specifications

- All fixings are concealed beneath a removable rose trim providing a crisp and clean presentation desired by the discerning home owner
- Simple twist and tighten fixing method with pre-assembled lever set allows for super easy and fast installation
- The rose fits 50mm or 54mm diameter holes making is suitable for retrofit and common door preparations
- Designed in Australia for the specific needs of the Australian market

Product Details		
<b>Rose Dimensions</b>	63mm by 12.5mm.	
Materials	Solid zinc die-cast with steel rose trims	
Latches	Passage sets are available with a 60mm backset tubular latch. Privacy sets are supplied with a 60mm backset privacy latch which includes an activating pin for the inside of the door and an external emergency release function. The latch is automatically released when the internal handle is operated and is easily adapted for both open in and open out applications. All latches are supplied with industry standard "D" strikes.	
Door Thickness	32mm to 45mm hinged doors	
Finishes	Matt Black (MBK)	

#### Standards and Compliance



Tested to AS4145.2 2008 for Durability passing D5 - 100,000 cycles.


Tested to AS4145.2 2008 for Neutral Salt Spray, passing C6 - 168 hours.

Not suited to coastal applications



Element <sup>™</sup> – Lever 3		
Length	122mm	
Projection	54.5mm	
Finger Clearance	47.5mm	





Passage Leverset	
Part Number	VEL1/L3MBK
Dummy Lever	
Part Number	VEL3/L3MBK



Privacy Leverset	
Part Number	VEL2/L3MBK



## **Velocity® Series Large Rose Door Furniture**


Square Rose	Passage Trim
Part Number	VES1-TRIMMBK

\* Pack of 2



Square Rose Privacy Trim	
Part Number	VES2-TRIMMBK

\* Pack of 2



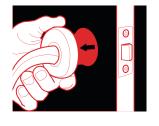






The Velocity Small Series is a stylish range of door furniture suitable for both residential and semi-commercial applications. Designed primarily for new installation on timber doors, the range incorporates functionality for use with Mortice Locks in addition to Passage, Privacy and Dummy Levers.

**Installation** Suits door thickness range of 32mm to 45mm.





#### Features and Specifications


- All fixings are concealed beneath a removable rose trim providing an aesthetically appealing installation
- Simple twist and tighten fixing method with pre-assembled lever set allows for super easy and fast installation
- Choose from two lever designs, the ever popular Element L3 lever and the AS1428.1 compliant Dianella L8 lever
- Accessories include AS1428.1 compliant turn, standard turn and privacy indicating emergency turns
- The 55mm rose suits up to 45mm door thickness commonly used with mortice locks or latches
- Designed in Australia for the specific needs of the Australian market


Rose Dimensions	55mm by 12.5mm - Round Rose 58mm by 12.5mm - Square Rose
Materials	Solid zinc die-cast lever with steel rose trims
Latches	Passage sets are available with a 60mm backset tubular latch. Privacy sets are supplied with a 60mm backset privacy latch which includes a locking pin for the inside of the door and an external emergency release function. The latch is automatically released when the internal handle is operated and is easily adapted for both open in and open out applications. All latches are supplied with industry standard "D" and "T" strikes.
Door Thickness	32mm to 45mm hinged doors
Finishes	Matt Black ( <b>MBK</b> )

#### Standards and Compliance

ė,	Successfully tested up to 2 hours on fire door assemblies in accordance with the Australian Standard AS1905.1 2005 - Part 1: Fire Resistant Doorsets when used with Lockwood Synergy or Selector mortice locks
D8	Tested to AS4145.2 2008 for Durability passing D8 - 500,000 cycles
	Tested to AS4145.2 2008 for Neutral Salt Spray, passing C6 - 168 hours
٩	AS1428.1 Compliance. The range includes AS1428.1 compliant levers and turns

Element <sup>™</sup> - Lever 3		
Length	122mm	
Projection	54.5mm	
Finger Clearance	47.5mm	





Mortice Lock Leverset		
Part Number	VSR0/L3MBK	
Passage Leverset		
Part Number	VSR1/L3MBK	
Dummy Lever		
Part Number	VSR3/L3MBK	



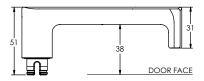
#### **Privacy Leverset**

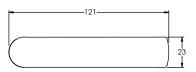
Part Number

VSR2/L3MBK



Dianella™ - Lever 8	
Length	121mm
Projection	51mm
Finger Clearance	38mm
6	Disabled Accessible AS1428.1





Mortice Lock Leverset		
Part Number	VSR0/L8MBK	
Passage Leverset		
Part Number	VSR1/L8MBK	



#### Privacy Leverset

Part Number

VSR2/L8MBK



11

## VSS1-TRIMMBK

Part Number

\* Pack of 2



Square	Rose	Privacy	Trim
--------	------	---------	------

VSS2-TRIMMBK

Part Number

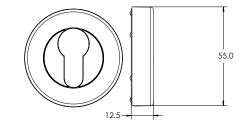
\* Pack of 2





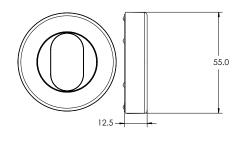
Euro Cylinder Escutcheon		
Part Number	VSR5/MBK	
Height	55mm	
Depth	12.5mm	
Supplied with		

2x Wood Screws





Oval Cylinder Escutcheon		
Part Number	VSR6/MBK	
Height	55mm	
Depth	12.5mm	
Supplied with 2x Wood Screws		





#### Standard Turnknob

Part Number	VSR7/MBK
Height	55mm
Depth	12.5mm
Handing	Not required
Supplied with 2x Wood Screws 1x Short Tail Bar 1x Medium Tail Bar 1x Tail Bar Spring 1x Instructions (1220-321)	

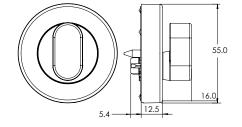
#### Privacy Indicating Emergency Turn

Part Number	VSR8/MBK
Height	55mm
Depth	12.5mm

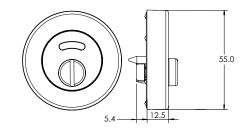
#### Supplied with

2x Wood Screws 1x Emergency Tail Bar

1x Instructions (1220-321)











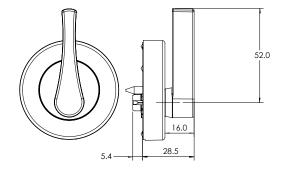
Disabled	Accessible	Turnknob

Part Number	VSR9/MBK
Height	55mm
Depth	12.5mm
Turn Snib Length	52mm
Handing	Site handable
Supplied with 2x Wood Screws	

1x Tail Bar (short) 1x Tail Bar (medium)

1x Tail Bar Spring

1x Instructions (1220-321)






Square Rose Escutcheon Trim

VSS6-TRIMMBK

Part Number

\* Pack of 2



14 Lockwood Product Catalogue | Nero Collection 1300 LOCK UP (1300 562 587) lockweb.com.au



## **Cavity Sliding Door Lock**



The Lockwood sliding door lock range is possibly the most innovative and aesthetically pleasing lock for a cavity sliding door in Australia. Combining elegance and ease of use, the Lockwood Cavity Sliding Door Lock range is ideal for any home décor and security solution.

Available in entrance, passage and privacy models, it offers the perfect solution for residential bathroom sliding doors.

#### **Features and Specifications**

• Fitted flush against the panel of the sliding door for full recess into the door cavity

#### Retractable door pull

Designed after extensive research, the sliding cavity door lock features an innovative retractable door pull which combines style with functionality.

Product Details		
Cross Drill	25mm	
Door Thickness	32* to 40mm for timber doors *Requires spacer ring (included)	
Finishes	Matt Black (MBK)	
Latch Backset	60mm	
Prep Hole	54mm	
Strike	Box strike or pip strike (passage)	
Materials	Furniture plate: Zinc Alloy Bolt: Nickel Plated Zinc (12.4mm projection) Bolt Beak: Stainless Steel Front End Plate: Stainless Steel Retractable Door Pull: Zinc Plated Strike Plate: Stainless Steel Strike Box: Zinc Plated	

## **Cavity Sliding Door Lock**

Part Number	Finish
7400MBKDP	Matt E

7400MBKDP

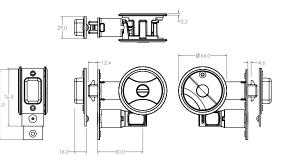
att Black		

#### **Outside**

Emergency release button opened by coin or screwdriver

#### Inside

Locked or unlocked by turn-plate





Exterior

Interior

Part Nu	mber	Finish	
(444	Entrance	Set	

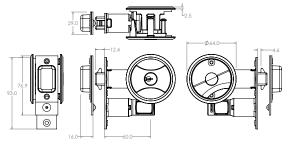
i urti tunio ti		
7444MBKDP	Matt Black	

#### **Outside**

Locked or unlocked by key

#### Inside

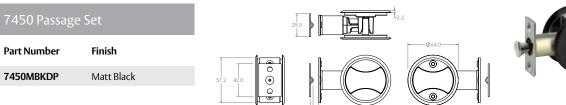
Locked or unlocked by turn-plate





Exterior

Interior





Exterior

Interior

#### Outside

Free to slide door at all times

#### Inside

Free to slide door at all times



## FP2 Flush Pull



The Lockwood Nero<sup>®</sup> Flush Pull offers multiple solutions for flush mount door furniture.

#### Application

Suited to numerous applications which require the door furniture to be flush with the surface of the door.

#### Product Details

Materials

Zinc Stainless Steel

#### Standards and Compliance



These products have been successfully tested in accordance with AS 2331-3.1: 2001. Neutral Salt Spray Test (NSS TEST). Passing C6 Corrosion Resistance - 168 hours



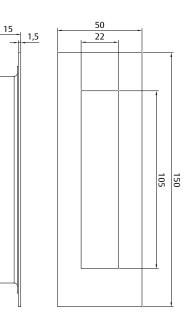
17

## FP2 Flush Pull

FP2-150		
Dimensions	Packaging	Part Number
150 x 50mm	Trade	FP2-150PC

#### Features and Specifications

- Stainless steel flush pull
- Trade packed, complete with fixing screws







## 724 Series Slide Arm Door Closer



The Lockwood Rack & Pinion Slide Arm Series provides for a cleaner, more aesthetic appearance on the door whilst utilizing the same robust features and benefits of Rack and Pinion functionality.

Specifications			
Power	EN adjustable 2 to 4		
Back check (BC)	Adjustable		
Hold Open	Adjustable. Hold-open can be set at any angle up to 150° of opening		
Handing	Non-handed. Suitable for left or right hand doors		
Cover Clip-on			
Materials     Extruded aluminium body manufactured       from high-performance silicon alloy			
Mechanism	Rack and pinion design		
Mounting	Regular, parallel and over-door		
Valves	Adjustable closing and latching speed valves with overload protection.		

#### Standards and Compliance



Tested on fire door assemblies up to 4 hours in accordance with Australian Standard AS1905.1- 1997, Part 1: Fire Resistant Doorsets The Lockwood 724SR series closer has been successfully tested upto four hours (depending on type of doorset) on fire door assemblies in accordance with Australian Standard AS1905.1:2005, Part: Fire Resistant Door sets.

Note: Hold open option is not approved on any fire door.

19

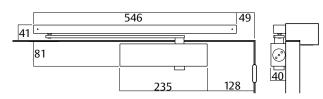
## 724 Series Slide Arm Door Closer

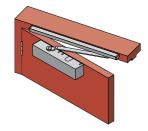
#### 724SR Slide Arm Pull Side

#### Part Numbers

724SRBLK

Closer installed on pull side of door. This mounting position permits opening of 130°.



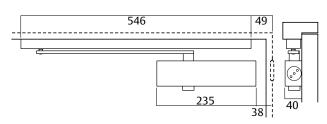


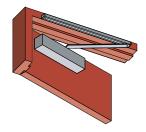
7724SR Slide Arm Push Side

#### Part Numbers

#### 724SRBLK

Closer installed on push side of door. This mounting position permits opening of 115°.



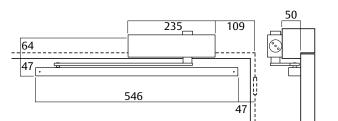


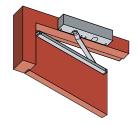
7724SR Slide Arm Over Door Mounting Push Side

#### Part Numbers

724SRBLK


Closer installed on push side of door and top rail where conditions do not allow parallel mounting. This mounting position permits opening of 115°.







## Nexion<sup>®</sup> Mechanical Entrance Lockset



The Nexion Entrance Lockset represents the next generation in home security.

Designed and manufactured to the highest standards of quality, the Lockwood Nexion has set the benchmark for safety, security and style. The Nexion offers the ultimate protection for your home and family.

#### **Features and Specifications**

- Three mode security: Secure, Safety and Passage mode provides excellent security without compromising convenience
- LockAlert<sup>®</sup> indicator shows lock status at a glance
- SafetyRelease<sup>™</sup> automatically unlocks the inside handle upon entry to minimise the risk of being locked in
- High security latch
- Box strike with concealed crossgrain door frame strengthening screw
- Can be keyed alike to other Lockwood door locks as well as builder's key systems

Backset	60mm as supplied 70mm optional (order part 530-222SC)	
Case	High purity zinc alloy	
Door Thickness	35 to 45mm	
Finishes	Matt Black (MBK)	
Handles Element Lever 3		
Latch	13mm projection brass bolt	
Strike	Box strike with concealed crossgrain door frame strengthening screw	
Templates	Installation template included	
Handing Adjustable handing by set screw		
Cylinder	Internal and external 5 pin tumbler mechanism with 6 pin capability Brass cylinders and brass barrels	

Standar	as and compliance
Å	The locksets can be optioned to suit fire door sets with a fire resistance level of up to 1 hour on fire door assemblies in accordance with Australian Standard AS1905.1:2005 Fire Resistant Doorsets. The fire rated option is achieved with a standard Nexion Vision Entrance Lockset and the optional fire rated kit (order NXVFRKIT).
S∟7	(Security) Australian Lock Standard (AS4145.2.2008)
D8	(Durability) Australian Lock Standard (AS4145.2.2008)
C5	(Corrosion) Australian Lock Standard (AS4145.2.2008)
CE	CE Approved
C	C-tick certified

21

## **Nexion® Mechanical Entrance Lockset**

**Latch Dimensions** 

#### Keying

- Supplied individually keyed with two keys per lock
- 78,000 key combinations
- Key blank KB2015P

**Restricted Special Keying** Lockwood locks can be keyed to a number of controlled and/or specially keyed systems. These range from legally protected keys to protect against unauthorised duplication, which can also include specially designed key systems such as master key systems, which allow for different levels of mechanical access control.

Please refer to Lockwood Keying Catalogue or contact your local sales office or customer service for specific information.

#### 25 $\odot$ 山 22 $(\Box)$ 57 41 m

⊕

<u>\_\_</u>]

60

0

C



Kinetic Defence® Bump and pick resistant.



SafetyRelease™ Minimises the risk of being locked in.



LockAlert® Interior Indicator shows lock status at a glance.



Safety Mode Securely locked from outside and free from inside.



Secure Mode Securely locked from both inside and outside. For when nobody is home.



Passage Mode Free to enter from outside and free to exit from inside.



Deadlatch Bolt 13mm projection brass bolt.



2 Keys Included Can be keyed alike to other Lockwood door locks.



**Quick Installation** Suitable for door thicknesses between 35-45mm.



Retrofitable Fits majority of doors with 54mm hole.

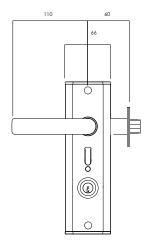


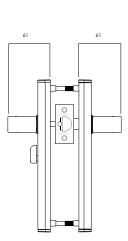
## Nexion<sup>®</sup> Mechanical Entrance Lockset

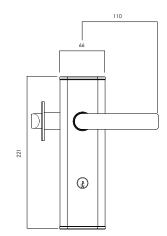
## **Nexion Vision - Double Cylinder**











Exterior

Interior



## Nexion<sup>®</sup> Mechanical Entrance Lockset

#### **Ordering Procedure**

Series	Function
NXV	1
Series	
Nexion Vision	NXV
Function	
Mechanical	1

Cylinders	App. Options	Levers	Finish	Keying
2	1	L3	MBK	-
Cylinders		Levers		Keying
Double	2	Element	L3	Keyed to Differ (Standard)
Application O	ptions	Finish		Keyed Alike 5 Pin
Timber Frame St	rike* 1	Matt Black	MBK	Project Keyed 5 P
				Restricted Profile
* Metal Frame T-Strike	e optional			Kound Alika & Din


\* Metal Frame T-Strike optional (order part NX8/40SC)

Keying	
Keyed to Differ (Standard)	-
Keyed Alike 5 Pins	5KA
Project Keyed 5 Pin	s 5PK
Restricted Profile 5	Pins 5RP
Keyed Alike 6 Pins	6KA
Project Keyed 6 Pin	s 6PK

\* For Fire Rated Nexion Vision option (order part NXVFRKIT)

24 Lockwood Product Catalogue | Nero Collection 1300 LOCK UP (1300 562 587) lockweb.com.au





The Paradigm® 005 Double Cylinder Deadbolt is the premium security solution with its innovative safety features. The contemporary styling can be combined with any lever or entrance handle to create an elegant security solution, ideal for residential and architectural applications.

#### **Key Features**

- Three function modes with DualSelect<sup>®</sup> provides combination of convenience and security
- High security cut resistant stainless steel bolt
- Safety Release<sup>™</sup> automatically unlocks internal knob upon key entry from outside
- LockAlert<sup>®</sup> indicator shows lock status at a glance
- Available in round or square rose

#### **Restricted Special Keying**

Lockwood locks can be keyed to a number of controlled and/or specially keyed systems. These range from legally protected keys to protect against unauthorised duplication, which can also include specially designed key systems such as master key systems, which allow for different levels of mechanical access control.

Please refer to Lockwood Keying Catalogue or contact your local sales office or customer service for specific information.

#### Retrofitable

Replace your existing Deadbolt. Fits 54mm hole. 60-70mm adjustable backset. 32-48mm door thickness.



Product Details			
Backset	60 to 70mm adjustable stainless steel bolt		
Bolt	High security, cut resistant stainless steel bolt		
Cylinder	5 pin tumbler mechanism Brass cylinder and brass barrel		
Door Thickness	ness 32–48mm 32–36mm doors require a spacer (Included)		
Finishes	Matt Black (MBK)		
Keying	Supplied individually keyed with two keys per lock, 78,000 key combinations, Key blank KB2015P		
Materials     High purity zinc alloy			
Strike	Box strike with concealed crossgrain door frame strengthening screw		

#### Standards and Compliance

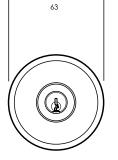
S∟8	(Security) Australian Lock Standard (AS4145.2 - 2008)
D8	(Durability) Australian Lock Standard (AS4145.2 - 2008)
C6	(Corrosion) Australian Lock Standard AS4145.2 - 2008)
K5	(Key Security) Australian Lock Standard AS4145.2 - 2008)

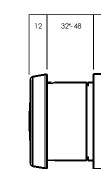


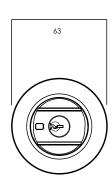
### **Round Rose**











Exterior

Interior

\*32–36mm door thickness requires spacer ring (included)

32



**Kinetic Defence®** Bump and pick resistant.

 DualSelect<sup>®</sup>
Turn the key for safety mode. Turn the key further to select secure mode.



SafetyRelease<sup>™</sup> Minimises the risk of being locked in.



Anti-Corrosion Successfully tested in accordance with AS2332.3.1:2001 neutral salt spray test.

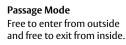
LockAlert® Interior Indicator shows lock status at a glance.



**Safety Mode** Securely locked from outside and free from inside.



Secure Mode Securely locked from both inside and outside. For when nobody is home.





**Counterbalance Bolt** Proportionally distributes the load between the door and door frame.



#### **2 Keys Included** Can be keyed alike to other Lockwood door locks.

## Retrofitable



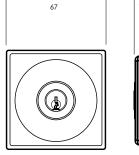
Replace your existing Deadbolt. Fits 54mm hole. 60-70mm adjustable backset. 32-48mm door thickness.

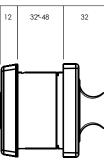


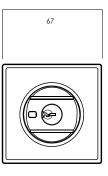
#### **Square Rose**











Exterior

Interior

\*32–36mm door thickness requires spacer ring (included)



Kinetic Defence<sup>®</sup> Bump and pick resistant.

DualSelect® Turn the key for safety mode. Turn the key further to select secure mode.



SafetyRelease<sup>™</sup> Minimises the risk of being locked in.



Anti-Corrosion Successfully tested in accordance with AS2332.3.1:2001 neutral salt spray test.

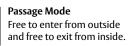
LockAlert® Interior Indicator shows lock status at a glance.



Safety Mode Securely locked from outside and free from inside.



Secure Mode Securely locked from both inside and outside. For when nobody is home.



MECHANICA Warranty

25YEAR



**Counterbalance Bolt** Proportionally distributes the load between the door and door frame.



#### **2 Keys Included** Can be keyed alike to other Lockwood door locks.



#### **Retrofitable** Replace your existing Deadbolt. Fits 54mm hole. 60-70mm adjustable backset. 32-48mm door thickness.



#### **Ordering Procedure**

Series	Туре	
005	В	1
Series		
Paradigm® Dead	bolt 005	
Туре		
Bolt	В	

	Rose Style	Finish
	1	MBK
	Rose Style	
	Round	1
	Square	2
	Finish	

Matt Black MBK

Packaging	
Universal Pack	DP
Trade Pack	
Keying Options	
Special Keying-Residen Keyed Alike 5P	
, , ,	tial 5KA 6KA
Keyed Alike 5P	5KA
Keyed Alike 5P Keyed Alike 6P	5KA 6KA

Packaging

DP

1 2 Keying

\* For keying options please contact customer service.





MECHANICAL

**Lockwood** is the leading brand in the Australian locking industry. With an established reputation for high quality products, this iconic brand provides a wide range of locking solutions to residential housing, commercial, semi-commercial, building and industrial application markets. Lockwood is supported by an extensive distribution and after-sales support network. Our customers include retailers, architects, trade and industrial personnel, locksmiths and security dealers.

**ASSA ABLOY** is the global leader in door opening solutions, dedicated to satisfying end-user needs for security, safety and convenience.

**ASSA ABLOY** is represented in all major regions, in both mature and emerging markets, with leading positions in Australia, Europe and North America.

#### The Lockwood 25 Year Mechanical Warranty

Our belief that we manufacture the finest premium products available in today's market place is backed by the Lockwood 25 Year Mechanical Warranty, ensuring that Lockwood continues to keep Australians safe by delivering security and peace of mind.

For warranty terms and conditions, please visit www.lockweb.com.au or call 1300WARRANTY

ASSA ABLOY Australia Pty Ltd 235 Huntingdale Road Oakleigh, Victoria, 3166 Australia

1300 LOCK UP (1300 562 587) lockweb.com.au

ASSA ABLOY New Zealand Ltd 6 Armstrong Road Albany, Auckland, 0632 New Zealand

info.nz@assaabloy.com Telephone +64 9415 7111 assaabloy.co.nz

#### Disclaimer

Whilst every effort has been made to ensure that the information (including product images and drawings) contained in this brochure is accurate at the time of publication, ASSA ABLOY Australia Pty Limited ("ASSA ABLOY") recommends that you consult ASSA ABLOY or its agents prior to placing an order to ascertain current information on specific products, as ASSA ABLOY reserves the right to make changes without notice. ASSA ABLOY will not be liable for any injury, loss or damage whatsoever, arising from any errors or omissions in the information contained in the brochure or arising from the use or application of the information contained herein. © 2018 copyright by ASSA ABLOY All rights reserved

